

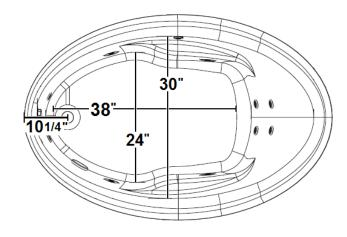
lvy 57" x 38" Drop-In Acrylic Whirlpool Model Number 5738IW064 Drop-In Whirlpool in White

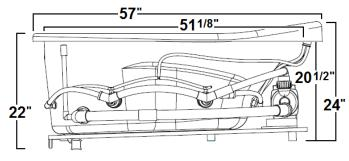
Features

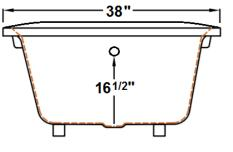
- Color-matched jet trim
- 10 adjustable hydrotherapy jets
- Pillow included
- Constructed of high-gloss durable acrylic
- 3-Speed control for the 9.0 Amp pump
- Inline heater available LM300
- Mood light available LM522
- Pre-leveled base for easy installation
- Made in the USA



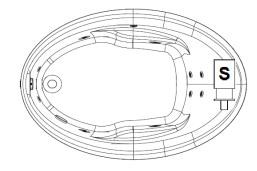
All dimensions are +/- 1/2" and subject to change without notice Confirm specifications before installation







Standard (S) Pump Location



Technical Information

- Weight: 151 lbs.
- Water Depth to Overflow: 16 1/2"
- Operating Capacity: 26 gal.
- Water Capacity: 52 gal.
- Sump Dimension: 38" x 24"

Electrical Requirements.

- Standard Pump: 9.0 Amps
- (Optional) LM300 Heater: 12.0 Amps
- (Optional) LM335 Ozonator: 1 Amp
- Dedicated GFCI's required for each option

Laurel Mountain Whirlpools Customer Service: 1-800-930-0050

lvy

Whirlpool

Experience a powerful, deep tissue therapeutic massage, which will soothe muscles & joints while releasing tension. Our ten standard, high performance jets will promote increased blood flow, improved flexibility and help reduce accumulated toxins.

Laurel Mountain enables you to enhance your bathing experience by offering a broad range of options to customize your bath. The options available on this bath are shown below.

AVAILABLE OPTIONS & UPGRADES

For Pricing, visit the "Help" page at www.laurelmountainwhirlpools.com. Download the Price book. For pictures and descriptions of options, go to www.laurelmountainwhirlpools.com and click "options" tab found at the bottom of the website.

Therapeutic		
LM300 Inline Heater	LM522 Chromatherapy	
<u>Accessories</u>		
WHIRLPOOL TRIM KITS	DEEP SOAK DRAINS	LM321 Electronic Control
LM101 Chrome	LM200 Chrome	Timer, & Variable Speed
LM102 Brushed Nickel	LM201 Brushed Nickel	Pump
LM103 Bronze	LM202 Bronze	
	LM210 White	LM335 Ozonator
	LM211 Biscuit	(Sanitizing System)

INSTALLATION

Install this unit according to the Owner's Manual. The Owner's manual can be found by visiting the "Help" page at www.laurelmountainwhirlpools.com. Under "Relevant Links" on the left side of the page, click "Owner's Manual". Then click "Colony Owner's Manual".