

MERCER IV

60" x 32" Skirted Acrylic Combo Bath

<u>Model Number</u>

3260MWASR064

Right Hand Drain Combo Bath in White

3260MWASL064

Left Hand Drain Combo Bath in White

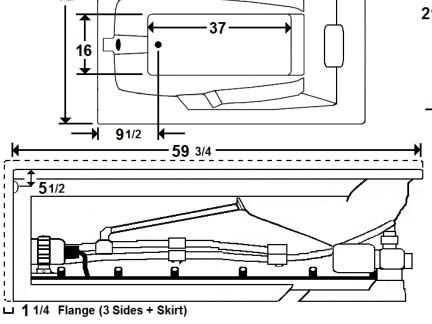
Features

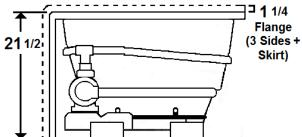
- Color-matched jet trim and air controls
- 8 adjustable hydrotherapy jets
- 16 high output lateral air injectors
- Pillow included
- Constructed of high-gloss durable acrylic
- 3-Speed control for the 9.0 Amp pump
- 12.0 Amp variable speed blower
- Inline heater available LM300
- Mood light available LM522
- Pre-leveled base for easy installation
- Made in the USA

32

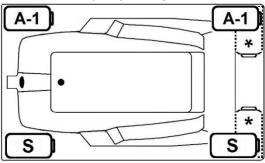


All dimensions are +/- 1/4" and subject to change without notice Confirm specifications before installation





Standard (S) Pump Locations and Alternate (A-1) Pump locations.



Technical Information

Weight: 155 lbs.

Water Depth to Overflow: 16 3/4"

Water Operating Level: 41 gal.

Water Capacity: 54 gal.

Sump Dimension: 37" x 16"

Electrical Requirements.

• Standard Pump: 9.0 Amps

Standard Blower: 12.0 Amps

(Optional) LM501 Pump Upgrade: 13.5 Amps

• (Optional) LM300 Heater: 12.0 Amps

(Optional) LM509 Back Massage: 7.5 Amps

(Optional) LM335 Ozonator: 1 Amp

Dedicated GFCI's required for each option

Email: sales@Imbath.com

MERCER IV

3260MWASR064

Right Hand Drain Combo Bath in White

3260MWASL064

Left Hand Drain Combo Bath in White

Combo Bath

Experience a deep tissue, high intensity whirlpool massage, or a light, relaxing, gentle full body air massage or anything in between. Enjoy the feeling of well-being, while obtaining better blood circulation, improved flexibility, soothed muscles and reduced tension

Laurel Mountain enables you to enhance your bathing experience by offering a broad range of options to customize your bath. The options available on this bath are shown below.

AVAILABLE OPTIONS & UPGRADES

For Pricing, visit the "Help" page at www.laurelmountainwhirlpools.com. Download the Price book. For pictures and descriptions of options, go to www.laurelmountainwhirlpools.com and click "options" tab found at the bottom of the website.

Therapeutic

LM300 Inline Heater	BACK MASSAGE SYSTEM	LM509 White
LM522 Chromatherapy	LM505 Chrome	LM510 Biscuit
LM500 Lumbar Jets	LM506 Brushed Nickel	LM511 Almond
LM501 Lumbar Jet Package	LM507 Bronze	LM512 Linen
LM515 Neck Massage Pillow	LM508 Polished Brass	LM513 Bone
LM526 Aromatherapy		

Accessories

WHIRLPOOL TRIM KITS	AIR BATH TRIM KITS	DEEP SOAK DRAIN
LM101 Chrome	LM110 Chrome	LM200 Chrome
LM102 Brushed Nickel	LM111 Brushed Nickel	LM201 Brushed Nickel
LM103 Bronze	LM112 Bronze	LM202 Bronze
LM104 Polished Brass	LM113 Polished Brass	LM203 Polished Brass
	8" GRAB BARS	LM210 White
LM321 Electronic Control	LM230 White	LM211 Biscuit
Timer, & Variable	LM231 Biscuit	LM212 Almond
Speed Pump	LM232 Almond	LM213 Linen
	LM233 Linen	LM214 Bone
LM335 Ozonator	LM234 Bone	
(Sanitizing System)		

Design / Construction

LM537 Bariatric/Heavy Duty	LM545 A-1 Pump Loc
	=o :o :: : : : : : : : : : : : : : : :

INSTALLATION

Install this unit according to the Owner's Manual. The Owner's manual can be found by visiting the "Help" page at www.laurelmountainwhirlpools.com. Under "Relevant Links" on the left side of the page, click "Owner's Manual". Then click "Colony Owner's Manual".

Laurel Mountain Whirlpools Customer Service: 1-800-930-0050

Email: sales@Imbath.com