

RAPHINE 72" x 36" Skirted Acrylic Air Bath

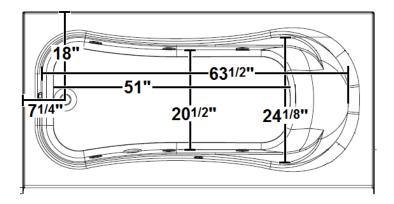
Model Number 7236RTASR064 Right Hand Drain Air Bath in White 7236RTASL064 Left Hand Drain Air Bath in White

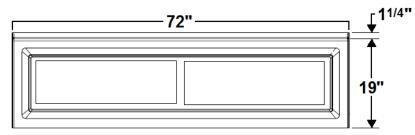
Features

- 22 high output later air jets
- Color-matched trim
- 12.0 Amp variable speed blower
- Pillow included
- Constructed of high-gloss durable acrylic
- Automatic purge cycle with timer
- Heaters available LM305
- Mood light available LM522
- Pre-leveled base for easy installation
- Made in the USA



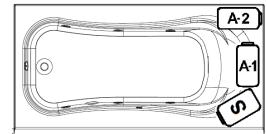
All dimensions are +/- 1/2" and subject to change without notice Confirm specifications before installation





371/4" 36" 19" 19" 19" 19" 19" 10" 10" 10" 10" 11/4" Flange (3 Sides + Skirt)

Standard (S) Pump Locations



Technical Information

- Weight: 151 lbs.
- Water Depth to Overflow: 13 1/2"
- Operating Capacity: NA
- Water Capacity: 68 gal.
- Sump Dimension: 51" x 20 1/2"

Electrical Requirements.

- Standard Blower: 12 Amps
- (Optional) LM305 Heater: 12.5 Amps
- Dedicated GFCI's required for each option

RAPHINE

Air Bath

Thousands of warm air bubbles provide an invigorating and yet relaxing, light, full body massage. The warm air movement increases blood circulation, soothes muscles and produces a feeling of well-being.

Laurel Mountain enables you to enhance your bathing experience by offering a broad range of options to customize your bath. The options available on this bath are shown below.

AVAILABLE OPTIONS & UPGRADES

For Pricing, visit the "Help" page at <u>www.laurelmountainwhirlpools.com</u>. Download the Price book. For pictures and descriptions of options, go to <u>www.laurelmountainwhirlpools.com</u> and click "options" tab found at the bottom of the website.

Therapeutic

LM305 12.5 Amp Water Heater (120V) LM522 Chromatherapy Mood Light

Accessories

 CABLE OPERATED DRAINS

 LM200 Chrome
 LM210 White
 LM201 Brushed Nickel

 LM211 Biscuit
 LM202 Bronze

Design / Construction

LM545 A-1 Pump Loc

LM546 A-2 Pump Loc

INSTALLATION

Install this unit according to the Owner's Manual. The Owner's manual can be found by visiting the "Help" page at <u>www.laurelmountainwhirlpools.com</u>. Select "Installation" on the right side of the page. Then click on the "Colony Owner's Manual".