

SENECA III 72" x 48" Drop-In Acrylic Soaker

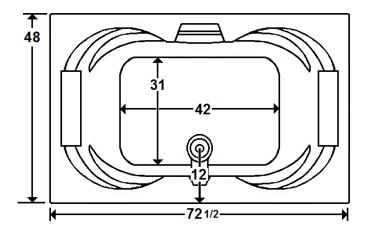
Model Number 4872ST064 Drop-In Soaker in White

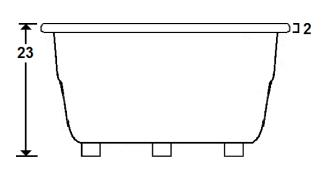
Features

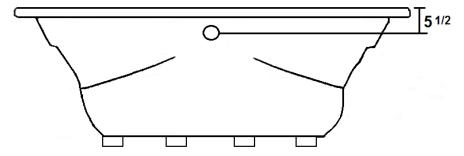
- Constructed of high-gloss durable acrylic
- Pillows included
- Pre-leveled base for easy installation
- Textured floor
- Heater available LM305
- Mood light available LM522
- Made in the USA



All dimensions are +/- 1/2" and subject to change without notice Confirm specifications before installation







Technical Information

• Cut-Out Dimensions: 70 1/2" x 46"

Weight: 165 lbs.

Water Depth to Overflow: 16 1/4"

Water Capacity: 112 gal.Sump Dimension: 42" x 31"

Electrical Requirements.

• (Optional) LM305 Heater: 12.5 Amps (120V)

Dedicated GFCI's required for each option

SENECA III

4872ST064
Drop-In Soaker in White

Acrylic Tub

This Traditional style drop in tub includes a sloped backrest, integral arm rests and removable pillow. Other standard features include a textured floor, and premium reinforcement. This tub is made in the USA and is available in white, bone, biscuit, almond, and linen.

Laurel Mountain enables you to enhance your bathing experience by offering a broad range of options to customize your bath. The options available on this bath are shown below.

AVAILABLE OPTIONS & UPGRADES

For Pricing, visit the "Help" page at <u>www.laurelmountainwhirlpools.com</u>. Download the Price book. For pictures and descriptions of options, go to <u>www.laurelmountainwhirlpools.com</u> and click "options" tab found at the bottom of the website.

Therapeutic

LM305 12.5 Amp Water Heater (120V)

LM522 Chromatherapy Mood Light

<u>Accessories</u>

CABLE OPERATED DRAINS

LM200 Chrome LM210 White LM201 Brushed Nickel LM211 Biscuit

LM202 Bronze

Design / Construction

LM542 Plastic Flange	LM545 A-1 Pump Location
LM557 Skirt (drain side)	LM558 Skirt (non-drain side)

INSTALLATION

Install this unit according to the Owner's Manual. The Owner's manual can be found by visiting the "Help" page at www.laurelmountainwhirlpools.com. Select "Installation" on the right side of the page. Then click on the "Colony Owner's Manual".