

# Vansant 2 66" x 42" Drop-In Acrylic Whirlpool

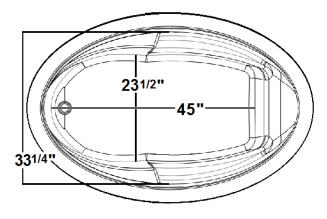


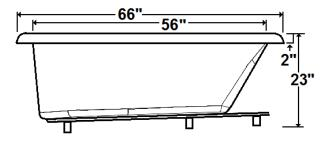
## **Features**

- Color-matched jet trim
- 10 adjustable hydrotherapy jets
- Pillow included
- Constructed of high-gloss durable acrylic
- 3-Speed control for the 13.5 Amp pump
- Inline heater available LM300
- Mood light available LM522
- Pre-leveled base for easy installation
- Made in the USA



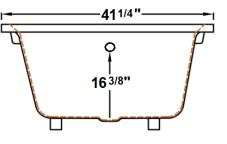
#### \*All dimensions are +/- 1/2" and subject to change without notice\* Confirm specifications before installation



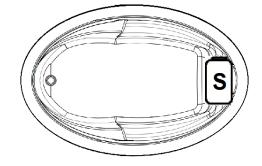


# **Technical Information**

- Weight: 139 lbs.
- Water Depth to Overflow: 16 3/8"
- Operating Capacity: 47 gal.
- Water Capacity: 75 gal.
- Sump Dimension: 45" x 23 1/2"



### Standard (S) Pump Location



# **Electrical Requirements.**

- Standard Pump: 13.5 Amps
- (Optional) LM300 Heater: 12 Amps
- (Optional) LM509 Back Massage: 5 Amps
- Dedicated GFCI's required for each option

# Vansant 2

## Whirlpool

Experience a powerful, deep tissue therapeutic massage, which will soothe muscles & joints while releasing tension. Our ten standard, high performance jets will promote increased blood flow, improved flexibility and help reduce accumulated toxins.

Laurel Mountain enables you to enhance your bathing experience by offering a broad range of options to customize your bath. The options available on this bath are shown below.

# **AVAILABLE OPTIONS & UPGRADES**

For Pricing, visit the "Help" page at <u>www.laurelmountainwhirlpools.com</u>. Download the Price book. For pictures and descriptions of options, go to <u>www.laurelmountainwhirlpools.com</u> and click "options" tab found at the bottom of the website.

## **Therapeutic**

LM300 Inline Heater	BACK MASSAGE SYSTEMS			
LM522 Chromatherapy	LM505 Ch	rome	LM509	White
	LM506 Bru	ished Nickel	LM510	Biscuit
	LM507 Bro	onze		

### **Accessories**

WHIRLPOOL TRIM KITS	CABLE OPERATED DRAINS	LM335 Ozonator
LM101 Chrome	LM200 Chrome	(Sanitizing System)
LM102 Brushed Nickel	LM201 Brushed Nickel	
LM103 Bronze	LM202 Bronze	
	LM210 White	
	LM211 Biscuit	

# INSTALLATION

Install this unit according to the Owner's Manual. The Owner's manual can be found by visiting the "Help" page at <u>www.laurelmountainwhirlpools.com</u>. Select "Installation" on the right side of the page. Then click on the "Colony Owner's Manual".