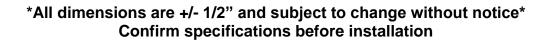


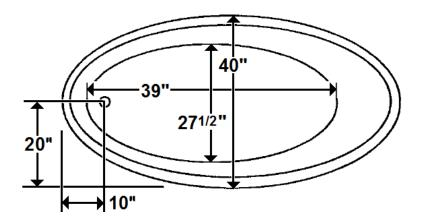
ZETTA 60" x 40" Drop-In Acrylic Whirlpool

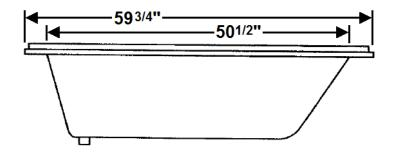
Features

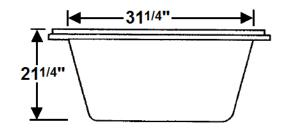
- Color-matched jet trim
- 10 adjustable hydrotherapy jets
- Pillow included
- Constructed of high-gloss durable acrylic
- 3-Speed control for the 9.0 Amp pump
- Inline heater available LM300
- Mood light available LM522
- Pre-leveled base for easy installation
- Made in the USA



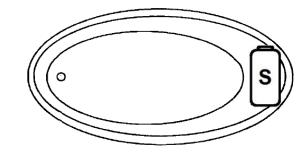








Standard (S) Pump Location



Technical Information

- Weight: 135 lbs.
- Water Depth to Overflow: 16"
- Water Operating Level: 44 gal.
- Water Capacity: 62 gal.
- Sump Dimension: 39" x 27"

Electrical Requirements."

- Standard Pump: 9 Amps
- (Optional) LM300 Heater: 12 Amps
- (Optional) LM509 Back Massage: 5 Amps
- Dedicated GFCI's required for each option

ZETTA

Whirlpool

Experience a powerful, deep tissue therapeutic massage, which will soothe muscles & joints while releasing tension. Our ten standard, high performance jets will promote increased blood flow, improved flexibility and help reduce accumulated toxins.

Laurel Mountain enables you to enhance your bathing experience by offering a broad range of options to customize your bath. The options available on this bath are shown below.

AVAILABLE OPTIONS & UPGRADES

For Pricing, visit the "Help" page at <u>www.laurelmountainwhirlpools.com</u>. Download the Price book. For pictures and descriptions of options, go to <u>www.laurelmountainwhirlpools.com</u> and click "options" tab found at the bottom of the website.

Therapeutic

LM300 Inline Heater

LM522 Chromatherapy

Accessories

WHIRLPOOL TRIM KITS	DEEP SOAK DRAINS	8" GRAB BARS
LM101 Chrome	LM200 Chrome	LM230 White
LM102 Brushed Nickel	LM201 Brushed Nickel	LM231 Biscuit
LM103 Bronze	LM202 Bronze	
	LM210 White	LM335 Ozonator
	LM211 Biscuit	(Sanitizing System)

Design / Construction

LM545 A-1 Pump Loc

INSTALLATION

Install this unit according to the Owner's Manual. The Owner's manual can be found by visiting the "Help" page at <u>www.laurelmountainwhirlpools.com</u>. Select "Installation" on the right side of the page. Then click on the "Colony Owner's Manual".