

SENECA IV

Model Number 4260STASD064 Skirted Air Bath in White

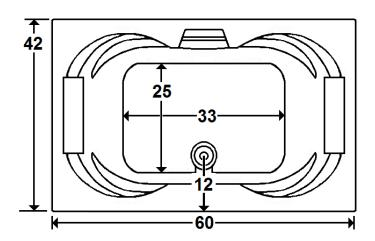
60" x 42" Skirted Drain Side Acrylic Air Bath

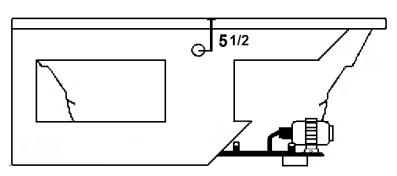
Features

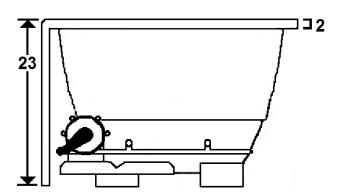
- 24 high output later air jets
- · Color-matched trim
- 12.0 Amp variable speed blower
- Pillows included
- Constructed of high-gloss durable acrylic
- Automatic purge cycle with timer
- Heaters available LM305
- Mood light available LM522
- Pre-leveled base for easy installation
- Made in the USA



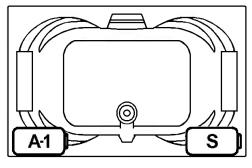
All dimensions are +/- 1/2" and subject to change without notice Confirm specifications before installation







Standard (S) Pump Location and Alternate (A-1) Pump locations.



Technical Information

- Weight: 245 lbs.
- Water Depth to Overflow: 16 3/4"
- Water Operating Level: NA
- Water Capacity: 90 gal.
- Sump Dimension: 38" x 25"

Electrical Requirements.

- Standard Blower: 12.0 Amps
- (Optional) LM305 Heater: 12.5 Amps
- Dedicated GFCI's required for each option

SENECA IV

4260STASD064
Skirted Air Bath in White

Air Bath

Thousands of warm air bubbles provide an invigorating and yet relaxing, light, full body massage. The warm air movement increases blood circulation, soothes muscles and produces a feeling of well-being.

Laurel Mountain enables you to enhance your bathing experience by offering a broad range of options to customize your bath. The options available on this bath are shown below.

AVAILABLE OPTIONS & UPGRADES

For Pricing, visit the "Help" page at <u>www.laurelmountainwhirlpools.com</u>. Download the Price book. For pictures and descriptions of options, go to <u>www.laurelmountainwhirlpools.com</u> and click "options" tab found at the bottom of the website.

Therapeutic

LM305 12.5 Amp Water Heater (120V)

LM522 Chromatherapy Mood Light

Accessories

DEEP SOAK DRAINS

LM200 Chrome LM210 White LM201 Brushed Nickel LM211 Biscuit

LM202 Bronze

Design / Construction

LM549 Tile Flange (non-drain side) LM545 A-1 Pump Location LM542 Plastic Flange

INSTALLATION

Install this unit according to the Owner's Manual. The Owner's manual can be found by visiting the "Help" page at www.laurelmountainwhirlpools.com. Under "Relevant Links" on the left side of the page, click "Owner's Manual".